

Surface Fixed

Congas Page 1 of 2



Instrument Components:



M10x50 Security Screw



M10x50x3 Square washer



PU 200 Mount



PU 250 Mount

Metric Conversion: 178mm/7" 850mm/33" 1.5m/59"



Installation Instructions







Weight of heaviest part 3.8kg (Large drum Small Congas) Weight of heaviest part 4.5kg (Large drum Medium Congas) Weight of heaviest part 5.2kg (Large drum Large Congas)

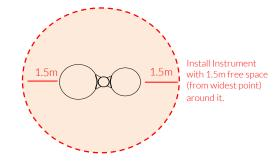
1. Attach the steel leg to each of the congas with the M10x50 security screws, square washers and PU mounts. (1.1) (See Assembly Guide)

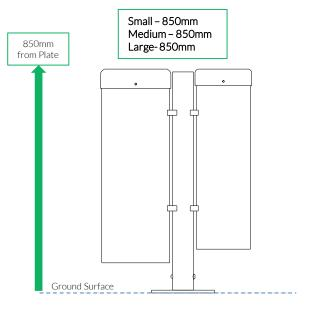
2. Attach Surface Fixing posts to legs (1.2) (See Ground Fix Post Installation Sheet)

3.Locate Plate in desired location and mark holes to fix to desired surface.

4. Fix to Surface using recommended ground anchors not supplied

5. Make sure all fixings are covered and secure using cover caps provided







Surface Fix Components: M10x70 Security Screw M10 Barrel Nut 2 Part Cover Cap







Ground Anchors not supplied

Spares available from percussionplay.com or from your local distributor



Surface Fixed

Congas Page 2 of 2



Instrument Components:



M10x50 Security Screw



M10x50x3 Square washer

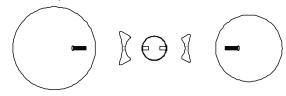


200 Mount

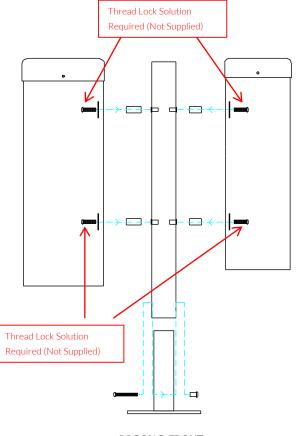


250 Mount

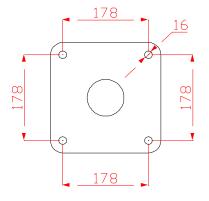
Assembly Guide PPCONG



PPCONG PLAN



PPCONG FRONT

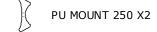


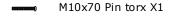


COMPONENTS LIST:

- M10x50 Security Screw X4
- M10x50x3 square washer X4







M10 Barrel Nut Pin torx X1













PPCONG SIDE

